
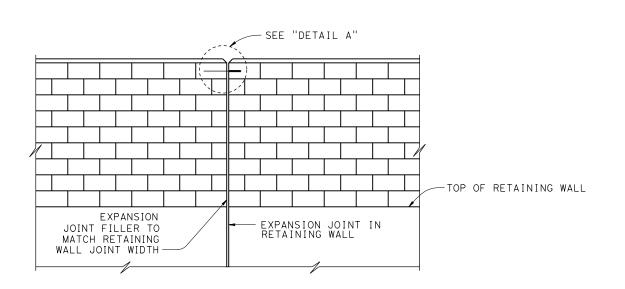


NOTE:

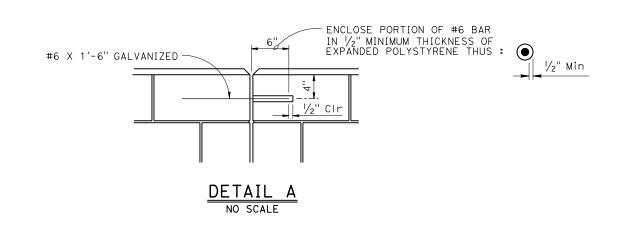
For details not shown, see H=6'-0" thru H=10'-0"

 $\frac{\text{TYPICAL SECTION}}{\text{NO SCALE}}$ 





ALIGNMENT KEY DETAIL



BRIDGE STANDARD DETAILS  **The components of the Bridge Standard Details have been prepared under the Details have been pr			STATE OF CALIFORNIA		BRIDGE No.	SOUND WALL MASONRY BLOCK ON RETAINING WALL
FILE NO.	APPROVAL DATE  APPROVAL DATE  Details have been prepared under the responsible charge of the Technical Owner, a registered civil engineer in the State of California		DEPARTMENT OF TRANSPORTATION	ENGINEERING SERVICES	POST MILE	DETAILS No. 2
Refer to: http://www.dot.ca.gov/hq/esc/techpubs/manual/ bridgemanuals/bridge-standard-detail-sheets/index.html		DATE PLOTTED => 14-APR-2020 TIME PLOTTED => 14:40 ORIGINAL SCALE IN INCHES FOR USERNAME => 8136236 REDUCED PLANS	0 1 2 3	UNIT: X PROJECT NUMBER & PHASE: X	CONTRACT	DISREGARD PRINTS BEARING T NO.: X  DISREGARD PRINTS BEARING EARLIER REVISION DATES  P.26/19 02/24720 4-14-20 2 2